

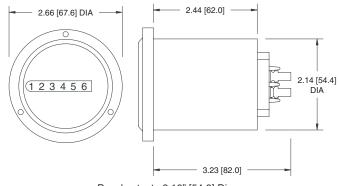
A 5 figure (reset) or 6 figure (non-reset), AC hour meter encased in a rugged steel housing and designed to mil-spec environmental requirements. The non-reset models are completely sealed, and meet NEMA 4 standards. Reset models are available, as are both wire lead and terminal block versions.

Features		Options		
Rugged steel housingMil-spec Specifications		 Chrome bezel Readouts to 9999.99 hrs. Minute meter Voltages Gasket (721-0004) 		
Figures: Reset: Voltages: Power:	5 figure (reset) or 6 figure (non-reset), 0.19" [5mm] high, 9,999.9 (reset) or 99,999.9 (non-reset) Reset or non-reset 24, 115, and 230VAC (+/- 10%), 50 or 60Hz. 2.5 watts (nominal)	Mounting: Panel (3-hole or metal clamp) Termination: Terminal block or 6" [152mm] wire leads Temp. Range: -65°F to +155°F [-54°C to +68°C] Approvals: UL Recognized, CSA Certified, CE Complia 10 oz. [284g]		
Models	Description	Models	Description	
720-0001 720-0003 720-0004 720-0007 720-0008	24VAC/60Hz, non-reset, 3-hole round, 6"[152.4mm] wire leads 115VAC/60Hz, M3971/2-1 and M3971/2-5 115VAC/60Hz, non-reset, 3-hole round, terminal block 115VAC/60Hz, non-reset, 3-hole round, 6"[152.4mm] wire leads 115VAC/60Hz, non-reset, metal clamp, terminal block	720-0011 720-0012 720-0030 720-0031 720-0036	115VAC/60Hz, non-reset, metal clamp, 6" [152.4mm] wire leads 115VAC/60Hz, front reset, 3-hole round, 6" [152.4mm] wire leads 115VAC/50Hz, non-reset, 3-hole round, 6" [152.4mm] wire leads 230VAC/60Hz, non-reset, 3-hole round, terminal block 230VAC/60Hz, non-reset, 3-hole round, 6" [152.4mm] wire leads	

^{*} Items in bold are normally in factory stock.

Dimensions

Non-Reset / Terminal Block



Panel cutout: 2.16" [54.9] Dia. Mounting holes: 0.125" [3.2] Dia. on 2.44" [62.0] B.C.

Applications

Control panels



Industrial equipment



Test equipment





The Redington
meters, one for 10

Round and 3-Hole Round. Models 722-0001 and 722-0002 fit a panel opening of 1.45" X 0.95" [36.8mm X 24.1mm]. The Flush-Round Model 722-0003 and 3-Hole $\, \square \,$

The Totally Sealed case protects against the environment and provides years of reliable service. Model 722-0004, 3-Hole mount, is NEMA 4X,12 rated when mounted with optional gasket.

Features Options

- Operating voltage 90-240VAC 50/60Hz
- Totally sealed
- UL/CSA Recognized, CE Compliant
- 6 Figure, 99999.9
- Quartz accuracy

Wire leads

Temperature:

 3-hole mount gasket kit (part# 5003-007S) (for NEMA 4X, 12 rating)

Specifications

Figures: 6 - digits, 0.125" [3.2mm] 99999.9

Hours - white on black

Tenths - red on white

Reset: Non-reset

Voltage: 90-240VAC (± 10%)

Frequency: 50/60Hz

Power: Less than 0.6 watts

Mounting: Clip or mounting holes

Termination: ¼" [6.3mm] spade terminals

Weight: 2 oz [57 g]

Accuracy: ± 0.02 over entire range

Case Material: Black polymer

Agency Approvals: UL/CSA Recognized, CE Compliant

Environmental: Totally sealed (all models)
Front Panel: Model: 722-0004, NEMA 4

Panel: Model: 722-0004, NEMA 4X, 12 rated with optional gasket (part# 5003-007S)

-40°F to +185°F [-40°C to + 85°C]

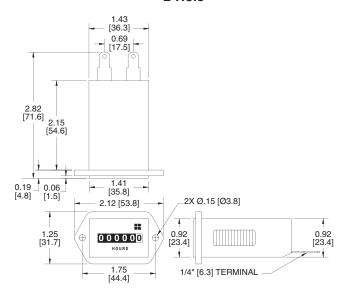
Vibration: 10-75 Hz @ 1 to 8g's

Models Description

722-0001 722-0002	2-Hole Rectangular, 90-240VAC 50/60Hz, 1/4" [6.3mm] spade terminals, hours & 1/10 Flush-Rectangular, 90-240VAC 50/60Hz, 1/4" [6.3mm] spade terminals, hours & 1/10
722-0003 722-0004	Flush-Round, 90-240VAC 50/60Hz, ¼" [6.3mm] spade terminals, hours & 1/10 3-Hole Round, 90-240VAC 50/60Hz, ¼" [6.3mm] spade terminals, hours & 1/10
5003-007S	NEMA 4X, 12 Gasket kit and hardware for 3-Hole Round model (722-0004)

^{*} All items are normally in factory stock

2-Hole

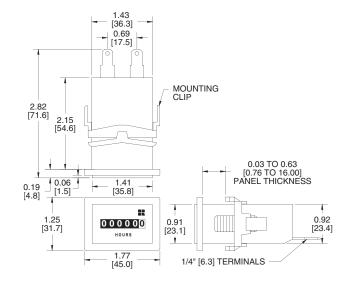


Panel Opening: 1.45" X 0.95" [36.8 X 24.1]

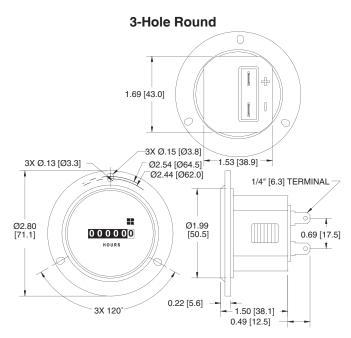
1.69 [43.0]

Panel Opening: 2.0" [50.6] Panel Thickness: 0.40 [10.2] Max.

Flush-Rectangular



Panel Opening: 1.45" X 0.95" [36.8 X 24.1] Panel Thickness: 0.03 to 0.63 [0.76 to 16.00]



Panel Opening: 2.0" [50.6]

Medical Equipment



Test Equipment



Office Equipment





The Redington MD

3-Hole Round, Flush-Rectangular, Flush-Round and 2-Hole Rectangular. Models 732-0002 and 732-0004 fit a panel opening of 1.45" X 0.95" [36.8mm X 24.1mm]. The Flush-Round Model 732-0003 and 3-Hole Model 732-0001 fit a panel opening of 2.0" [50.6mm]. Its quartz time base insures accurate long-term time keepill

is NEMA 4X,12 rated when mounted with optional gasket.

Features

- Operating voltage 10-80VDC
- Totally sealed
- UL/CSA Recognized, CE Compliant
- 6 Figure, 99999.9
- Quartz accuracy

Options

- Wire leads
- 3-hole mount gasket kit (part# 5003-007S) (for NEMA 4X, 12 rating)

Specifications

Figures: 6 - digits, 0.125" [3.2mm] 99999.9 Accuracy: ± 0.02 over entire range Hours - white on black Case Material: Black polymer

Hours - white on black

Case Material:
Black polymer

Tenths - red on white

Agency Approvals:
UL/CSA Recognized, CE Compliant

Reset: Non-reset Environmental: Totally sealed (all models)

Voltage: 10-80VDC Front Panel: Model: 732-0001, NEMA 4X, 12 rated

Power: 0.3 watts @ 12VDC with optional gasket (part# 5003-007S)

Mounting:Clip or mounting holesTemperature: -40° F to $+185^{\circ}$ F [-40° C to $+85^{\circ}$ C]Termination:¼" [6.3mm] spade terminalsVibration:10-75 Hz @ 1 to 8g's

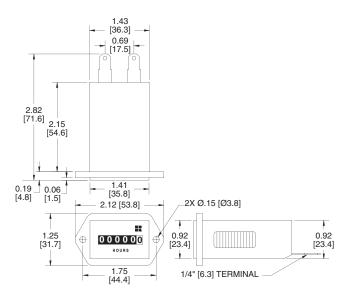
Weight: 2.0 oz [57 g]

Models Description

732-0001	3-Hole Round, 10-80VDC, 1/4" [6.3mm] spade terminals, hours	s & 1/10's
732-0002	Flush-Rectangular, 10-80VDC, 1/4" [6.3mm] spade terminals, hours	s & 1/10's
732-0003	Flush-Round, 10-80VDC, 1/4" [6.3mm] spade terminals, hours	s & 1/10's
732-0004	2-Hole Rectangular, 10-80VDC, 1/4" [6.3mm] spade terminals, hours	s & 1/10's
5003-007S	NEMA 4X, 12 Gasket kit and hardware for 3-Hole Round model (732-	J001)

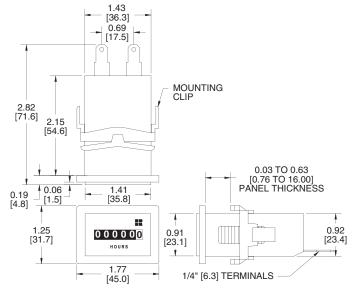
^{*} All items are normally in factory stock.

2-Hole



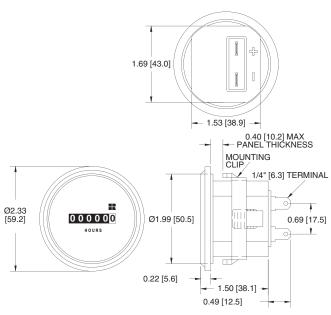
Panel Opening: 1.45" X 0.95" [36.8 X 24.1]

Flush-Rectangular



Panel Opening: 1.45" X 0.95" [36.8 X 24.1] Maximum Panel Thickness: 0.03 to 0.63 [0.76 to 16.00]

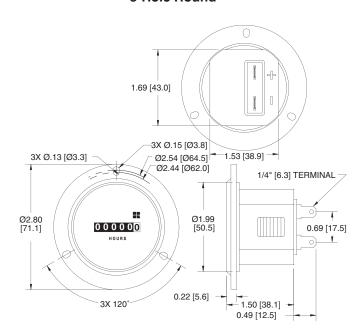
Flush-Round



Panel Opening: 2.0" [50.6]

Maximum Panel Thickness: 0.40 [10.2]

3-Hole Round



Panel Opening: 2.0" [50.6]

Applications

Medical Equipment



Outdoor power equipment



Utility Vehicles



Hour Meter





Description

The Model 77 is a compact, non-reset, 6 figure, 99999.9, electromechanical hour meter. Available with several mounting styles, panel, behind the panel and "snap-in" mount. Products are UL Recognized, CSA Certified and CE Compliant.

Features Options

- Panel or snap-in mount
- Compact size
- Non-reset

- Voltage
 - Frequency
 - Mounting

Specifications

Figures: 6 figures, 0.11" [3mm] high

99,999.9 hours

Reset: Non-reset

Voltages: 115VAC, (+/- 10%) 60Hz. 3 watts (nominal)

Power:

Mounting: Termination:

Panel (front, behind, or snap-in) Screw type, round terminals -60°F to +154°F [-51°C to +68°C]

Temp. Range: Approvals: UL Recognized, CSA Certified, CE Compliant

2.5 oz. [71g] Weight:

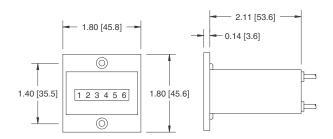
Models Description Models **Description**

P2-7717/60 115VAC/60Hz, non-reset, panel mount

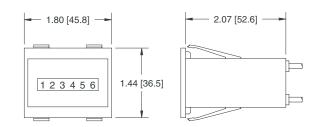
R2-7717/60 115VAC/60Hz, non-reset, behind the panel mount SR2-7717/60 115VAC/60Hz, non-reset, snap-in mount

Dimensions

P-7717 SR-7717



Panel cutout: 1.72" x 1.05" [43.7 x 26.7] Mounting holes: For #5 flat head screw



Panel cutout: 1.68" x 1.31" [42.7 x 33.3]

Applications

Test equipment



Control panels



Office machines



Industrial equipment











A compact, economical, 6 or 7 figure, non-reset, electromechanical counter designed for general purpose industrial and commercial counting applications. It is designed for a variety of mounting methods as required by the application. Commonly used for coin-operating equipment, photocopiers and vending machines.

Features Options

- 6 or 7 figure
- Compact
- Non-reset
- · Variety of mounting options

- Voltages
 - Lead lengths
- 5 figure

Specifications

Figures: 6 or 7 figures, white on black, 0.17" [4.3mm] high

Reset: None

DC:

Speed: 1,000 counts/minute AC, (min. 30ms - on, 30ms - off)

1,200 counts/minute DC, (min. 25ms - on, 25ms - off)

Power: AC: 24VAC ~ 4 watts

115VAC ~ 3.5 watts 230VAC ~ 5 watts 12/24VDC ~ 2 watts Mounting: Panel or base

Terminations: (2) #22 AWG 105°C wire leads, 12" [305mm] long

Operating Life: Beyond 10 million counts

Temp. Range: -15° F to $+140^{\circ}$ F [-26° C to $+60^{\circ}$ C]

Approvals: UL Recognized, CSA Certified, CE Compliant

Weight: 3.5 oz. [99g]

Models	Description	Models	Description
P2-4816	115VAC, 6 figures, P panel mount	D8-4817	24VDC, 7 figures, D base mount
P8-4816	24VDC, 6 figures, P panel mount	P2-4817	115VAC, 7 figures, P panel mount
R2-4816	115VAC, 6 figures, R panel mount	P8-4817	24VDC, 7 figures, P panel mount
SR2-4816	115VAC, 6 figures, SR panel mount	R8-4817	24VDC, 7 figures, R panel mount
SR8-4816	24VDC, 6 figures, SR panel mount	SR8-4817	24VDC, 7 figures, SR panel mount
V1-4816	230VAC, 6 figures, V base mount	V2-4817	115VAC, 7 figures, V base mount
V2-4816	115VAC, 6 figures, V base mount	V8-4817	24VDC, 7 figures, V base mount
V3-4816	24VAC, 6 figures, V base mount		
V8-4816	24VDC, 6 figures, V base mount		
V9-4816	12VDC, 6 figures, V base mount		

^{*} Items in bold are normally in factory stock.

Applications

Control panels



Gaming machines



Vending machines



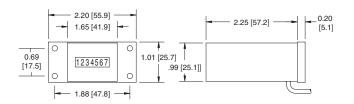
Coin-operated equipment



Photocopiers

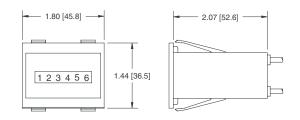


D - Mount



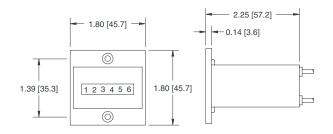
Mounting holes: 0.15" [3.8] Dia.

SR - Mount



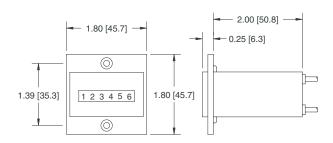
Panel cutout: 1.67" x 1.29" [42.4 x 32.8mm]
Recommended panel thickness: 0.04" to 0.08" [1.0 to 2.0mm]

P - Mount



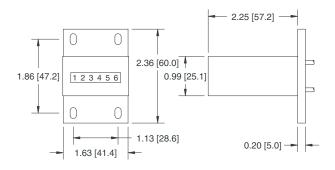
Mounting holes: For #5 flat head screw Panel cutout: 1.72" x 1.05" [43.7 x 26.7mm]

R - Mount



Mounting holes: For #5 flat head screw Panel cutout: 1.72" x 1.05" [43.7 x 26.7mm]

V - Mount



Mounting holes: 0.16" x 0.28" [4.1 x 7.1mm] slots









Economically priced 4 and 6 figure push-button reset, electromechanical counter designed for use where limited space is a factor and when reliability is critical. Rugged operating mechanisms require no lubrication or maintenance. Compact size and minimum space requirements make the Model 49 ideally suited for use in control panels, business machines, and test equipment.

Options Features

- Compact
- No maintenance
- Quick reset

- Voltages
- Extended temperatures
- 4 or 6 figure

Specifications

Figures: 4 or 6 figures, white on black, 0.16" [4mm] high

Reset: Push-button

Speed: 600 counts/minute

(min. 50ms - on, 50ms - off)

Voltages: 115VAC, 24VDC

(+10% to - 15%)

115VAC ~ 3 watts 24VDC ~ 2 watts Power: AC:

DC:

Mounting: Panel, base, or bail

Termination: (2) #22 AWG 105°C wire leads, 10" [254mm] long

Operating Life: Beyond 100 million counts -15°F to +140°F [-26°C to +60°C] Temp. Range: Approvals: UL Recognized, CE Compliant

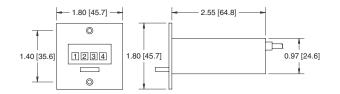
Weight: 4 oz. [113g] (4 fig.), 5 oz. [142g] (6 fig.)

Models	Description	Models	Description
B2-4904	115VAC, 4 figure, bail mount	B2-4906	115VAC, 6 figure, bail mount
B8-4904	24VDC, 4 figure, bail mount	B8-4906	24VDC, 6 figure, bail mount
D2-4904	115VAC, 4 figure, base mount	D2-4906	115VAC, 6 figure, base mount
P2-4904	115VAC, 4 figure, panel mount	P2-4906	115VAC, 6 figure, panel mount
P8-4904	24VDC, 4 figure, panel mount	P8-4906	24VDC, 6 figure, panel mount
P9-4904	12VDC, 4 figure, panel mount	P9-4906	12VDC, 6 figure, panel mount

Items in bold are normally in factory stock.

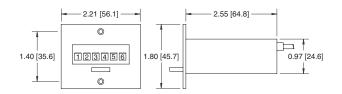
Dimensions

Panel Mount - 4 Figure



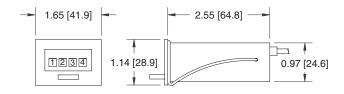
Panel cutout: 1.46" x 1.01" [37.1 x 25.7mm] Mounting holes: For #4 flat head screw

Panel Mount - 6 Figure



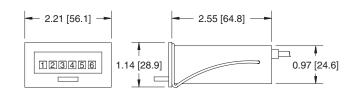
Panel cutout: 2.00" x 1.01" [50.8 x 25.7mm] Mounting holes: For #4 flat head screw

Bail Mount - 4 Figure



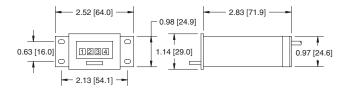
Panel cutout: 1.46" x 1.01" [37.1 x 25.7mm]

Bail Mount - 6 Figure



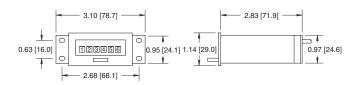
Panel cutout: 2.00" x 1.01" [50.8 x 25.7mm]

Base Mount - 4 Figure



Mounting holes: 0.12" x 0.20" [3.1 x 5.1mm] slots

Base Mount - 6 Figure



Mounting holes: 0.12" x 0.20" [3.1 x 5.1mm] slots

Test Equipment



Control Panels



Business Machines



Medical devices







Designed for use in a wide variety of production, batching and packaging applications. These 4 or 6 figure electromechanical predetermining counters count down from a preset number and activate a SPDT switch. Convenient preset controls and built-in manual reset with guard are standard. A surge absorbing circuit protects against damage due to voltage spikes. Heavy duty bail mount secures counter in place.

Features Options

- 4 or 6 figures
- Heavy duty mount
- SPDT switch

Voltages

Specifications

Figures: 4 or 6 figures, white on black, 0.16" [4mm] high

Reset: Manual, or electric reset (min. 100ms - on, 1min - off)

Speed: 600 counts/minute (min. 50ms - on, 50ms - off)

Voltages: 115VAC, 24VDC

(+/-10%, but not to exceed 10 volts) 5.5 watts count, 20 watts reset (nominal)

Mounting: Bail

Power:

Termination: Screw type

Operating Life: Beyond 100 million counts
Temp. Range: -15°F to +140°F [-26°C to + 60°C]
Output Switch: SPDT 5 Amp. @ 250 VAC resistive

Output Duration: Until reset

Approvals: UL Recognized, CE Compliant

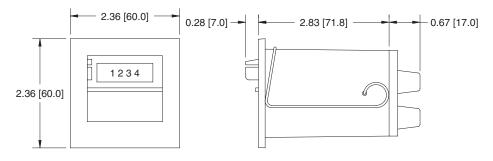
Weight: 10 oz. [284g]

Models	Description	Models	Description
B2-5804	115VAC, 4 figure, manual reset	B2-5806	115VAC, 6 figure, manual reset
B2-5804/E2	115VAC, 4 figure, 115VAC electric reset	B2-5806/E2	115VAC, 6 figure, 115VAC electric reset
B8-5804	24VDC, 4 figure, manual reset	B8-5806	24VDC, 6 figure, manual reset
B8-5804/E8	24VDC, 4 figure, 24VDC electric reset	B8-5806/E2	24VDC, 6 figure, 115VAC electric reset


^{*} Items in bold are normally in factory stock.

Dimensions

Bail Mount



Panel cutout: 2.17" x 2.17" [55.1 x 55.1]









Description

Specifications

The model 710 AC hour meters and minute meters are widely used in panel applications where number size and visibility are critical. Its tough, Lexan bezel and distinctive styling enhance appearance and durability. Available in 5 figure reset or 6 figure non-reset versions.

Features Options

- Large figures
- Tough, Lexan case
- · Reset or non-reset

- Private label faceplates
- Bracket mount
- Mounting bracet (721-0003)
- Splash proof kit (721-0017)
- Heavy duty splash proof kit (721-0018)
- Gasket (721-0004)

Figures: 5 figures, 9999.9 (reset) or 6 figure, 99999.9

(non-reset), 0.19" [5mm] high

Reset: Reset (on front or side) or non-reset **Voltages:** 24, 115 or 230VAC, (+/-10%), 50 or 60 Hz.

Power: 3 watts (nominal)
Mounting: Panel (3-hole)

Terminations: 8" [203.2mm] wire leads or terminal block

Temp. Range: -20°F to +160°F [-29°C to +71°C]

Approvals: UL Recognized, CSA Certified, CE Compliant

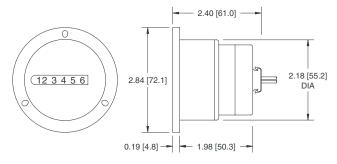
Weight: 6 oz. [170g]

Models	Description	Models	Description
710-0001	115VAC/60Hz, non-reset, 99,999.9 hrs, 8" [203mm] wire leads	710-0014	230VAC/60Hz, non-reset, 99,999.9 hrs, terminal block
710-0002	115VAC/60Hz, non-reset, 99,999.9 hrs, terminal block	710-0018	115VAC/60Hz, non-reset, 99,999.9 min, 8" [203mm] wire leads
710-0003	230VAC/60Hz, non-reset, 99,999.9 hrs, 8" [203mm] wire leads	710-0024	24VAC/60Hz, non-reset, 99,999.9 hrs, terminal block
710-0006	24VAC/60Hz, non-reset, 99,999.9 hrs, 8" [203mm] wire leads	710-0026	115VAC/50Hz, non-reset, 99,999.9 hrs, terminal block
710-0008	115VAC/60Hz, non-reset, 99,999 hrs, 8" [203mm] wire leads	710-0032	115VAC/60Hz, front reset, 9,999.9 hrs, terminal block
710-0009	115VAC/50Hz, non-reset, 99,999.9 hrs, 8" [203mm] wire leads	710-0051	115VAC/60Hz, non-reset, 99,999 hrs, terminal block
710-0013	115\/ΔC/60Hz front reset 9 999 9 hrs 8" [203mm] wire leads		

^{*} Items in bold are normally in factory stock.

Dimensions

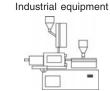
8" [203mm] Wire Leads



Mounting holes: For #4 screws on 2.44" [62.0] B.C. and #6 screws on 2.53" [64.3] B.C. Panel cutout: 2.21" [56.1] Dia.



Control panels



Test equipment



Compressors









The Redington Model 711/731 provides a family of compact 7 figure, AC or DC Hour Meters. Models are available in the standard industry housings, 2-Hole rectangular, flush-round and flush-rectangular. DC Models are quartz controlled for high reliability and accuracy. A choice of two rectangular panel cutouts are offered 1.45" X 0.95" [36.8mm X 24.1mm] or 1.45" X 0.87" [36.8mm X 2.1mm]. The Round meter has a panel cutout of 1.99" [50.5mm].

Features Options

- 7 figure, 99999.99
- Various voltage inputs
- Quartz accuracy (DC)
- Large figures, 0.14" [3.6mm]
- CE Compliant
- UL Recognized/CSA Certified for AC
- UL/cUL Recognized for DC

- ----
 - Special voltages
 - Terminations
 - Panel cutout

Specifications

Figures: 7 figures, 0.14" [3.6mm] 99999.99

Reset: Non-reset

Voltages: 24, 115 or 230VAC (± 10%), 50 or 60 Hz 10-28VDC

Power: 2 watts AC, 0.4 watts DC **Mounting:** Clip or mounting holes

Termination: 1/4" [6.3mm] spade terminals with screws (AC)

1/4" [6.3mm] spade terminals (DC)

Accuracy: 0.01% (DC) quartz
Case Material: Black polymer
Agency Approvals: CE Compliant

UL Recognized/CSA Certified for AC

UL/cUL Recognized for DC

Weight: 1.2oz. [35g]

Environmental:

Front Panel: IP65

Operating Temperature: -40°F to +180°F [-40°C to +82°C]
Storage Temperature: -40°F to +185°F [-40°C to +85°C]

Humidity: 95% RH- SAE J 1378

 Vibration:
 20g's @ 10-80 Hz- SAE J 1378

 Shock:
 55g's @ 9-13 msec.- SAE J 1378

Transient Immunity: EMI: ± 400V@ 500Hz

Alternator Load Dump: 150V inductive switching, reverse polarity and over voltage protection

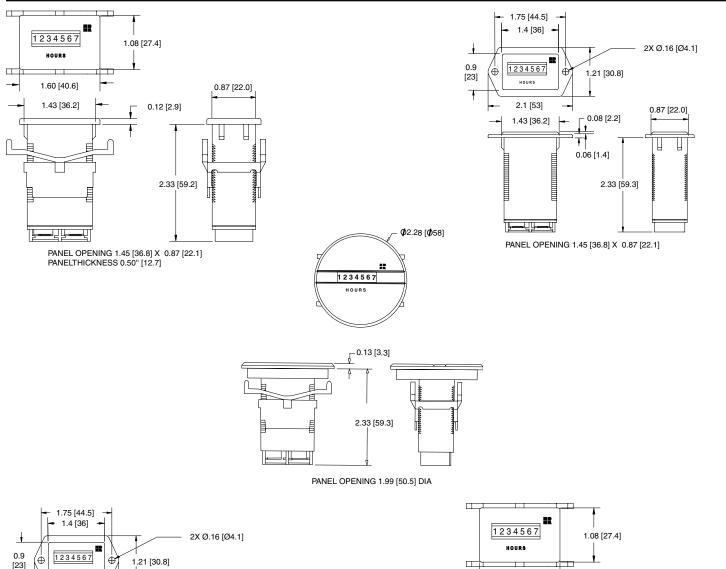
Models

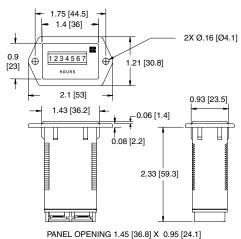
Models	Voltage	Mount	Pane	el Cut-out	
	AC		1.45 X .87	1.45 X .95	1.99
711-0014 711-0015 711-0113 711-0114 711-0120 711-0123 711-0124 711-0130 711-0131 711-0132 711-0133 711-0134 711-0138 711-0215	115VAC/60Hz 24VAC/60Hz 115VAC/60Hz 230VAC/60Hz 24VAC/60Hz 115VAC/60Hz 24VAC/60Hz 115VAC/50Hz 230VAC/50Hz 230VAC/60Hz 115VAC/60Hz 230VAC/60Hz 230VAC/60Hz	Round Round Round Flush Rect Flush Rect. Flush Rect. Flush Rect. 2-Hole	X X X X X	X X X	X X X

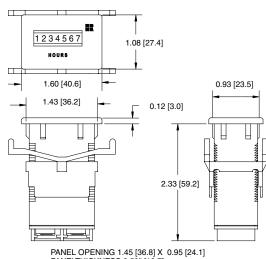
Models	Voltage	Mount	Panel Cut-out		
	DC		1.45 X .87	1.45 X .95	1.99
731-0040 731-0041 731-0042	10-28VDC 10-28VDC 10-28VDC 10-28VDC 10-28VDC	2-Hole Flush Rect Flush Rect	X X	X X	X

^{*} Items in bold are normally in factory stock.









PANEL OPENING 1.45 [36.8] X 0.95 [24.1] PANELTHICKNESS 0.50" [12.7]

Medical equipment



Test equipment



Office equipment











These 7 figure, AC or DC hour meters with running indicators, offer crisp, distinctive styling for many panel applications. Available in square and round bezel, flush mount, or three-hole round panel mount. Each is light-weight, low power, and carry UL, CSA and CE approvals.

Features Options

- 7 figure, 99999.99Various voltage inputs
- Distinctive styling

- Terminations
 - Din rail
 - Voltages

Specifications

Figures: 7 figures, 0.14" high [3.6mm], 99,999.99 hours

Reset: Non-reset

Voltages: 24, 115, or 230VAC (+/-10%), 50 or 60Hz., 10-80 VDC

Power: 3 watts (AC), 1.2 watt maximum (DC)

Terminations: 1/4" [6.3mm] spade terminals, with removable screws,

or 8" [203mm] wire leads

Mounting: Panel (mounting hardware included)
Temp. Range: -22°F to +158°F [-30°C to +70°C]

Approvals: UL Recognized and CSA Certified (AC only),

CE Approved

Weight: 2 oz. [57g]

Models	Description	Models	Description
711-0150	115VAC/60Hz, 2.28" Dia., Flush mount, screw termination	711-0182	24VAC/60Hz, 1.89"Sq., Flush mount, screw termination
711-0152	230VAC/60Hz, 2.28" Dia., Flush mount, screw termination	711-0190	115VAC/60Hz, 2.05" Sq., Flush mount, screw termination
711-0160	115VAC/60Hz, 2.93" Dia., 3-hole round, screw termination	711-0191	230VAC/60Hz, 2.05" Sq., Flush mount, screw termination
711-0161	115VAC/50Hz, 2.93" Dia., 3-hole round, screw termination	711-0192	24VAC/60Hz, 2.05"Sq., Flush mount, screw termination
711-0162	230VAC/60Hz, 2.93" Dia., 3-hole round, screw termination	711-0193	115VAC/50Hz, 2.05" Sq., Flush mount, screw termination
711-0163	230VAC/50Hz, 2.93" Dia., 3-hole round, screw termination	711-0194	230VAC/50Hz, 2.05" Sq., Flush mount, screw termination
711-0164	24VAC/60Hz, 2.93" Dia., 3-hole round, screw termination	711-0195	24VAC/50Hz, 2.05" Sq., Flush mount, screw termination
711-0170	230VAC/60Hz, 2.93" Dia., 3-hole round, 8" wire leads		
711-0171	115VAC/60Hz, 2.93" Dia., 3-hole round, 8" wire leads	731-0046	10-80VDC, 2.93" Dia., 3-hole round, screw termination
711-0180	115VAC/60Hz, 1.89" Sq., Flush mount, screw termination		

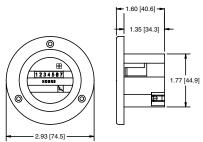
^{*} Items in bold are normally in factory stock.

Dimensions

2.28" Dia. Flush 1.55 [39.3] 1.35 [34.3] 1.77 [44.9]

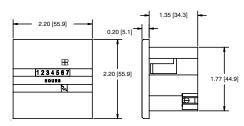
Panel cutout: 1.99" [50] Dia. or 1.81" [46] Sq.

3 - Hole Round



Panel cutout: 1.99" [50] Dia. or 1.81" [46] Sq. Screws provided: 4-40 x 5/8" [16] Bolt hole circle: 2.44" [62]

1.89" or 2.05" Square



Panel cutout: 1.99" [50] Dia. or 1.81" [46] Sq. (for 1.89" Sq. use 1.81" [46] Sq. cutout only)

Applications

Medical equipment



Test equipment



Office equipment









A rectangular style AC hour meter designed to complement existing meters in control panels. Available in 6 figure reset or 7 figure non-reset. The non-reset model incorporates a retaining clip to lock into panel, while the reset version has a metal bracket and screw.

Features

- Large figures
- 6 or 7 digits
- UL Recognized, CSA Certified, CE Compliant
- Options
 - Reset or non-reset

Specifications

Figures: 6 figure (reset) or 7 figure (non-reset), 0.19" [5mm] high

9,999.99 hours. (reset version)

99,999.99 hours. (non-reset models)

Reset: Push-button, or non-reset

Voltages: 115VAC (+/- 10%), 50 or 60 Hz.

Power: 2 watts (nominal)

Mounting: Panel (mounting hardware included)

Termination: 19" [483mm] wire leads

Temp. Range: -4°F to +158°F [-20°C to +70°C]
Approvals: UL Recognized, CSA Certified, CE Compliant

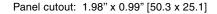
Weight: 2 oz. [57g]
Options: Voltages

Models Description

711-0019 115VAC/60Hz, reset, 6 figure, 9,999.99 hrs., 19" [483mm] wire leads 115VAC/60Hz, non-reset, 7 figure, 99,999.99 hrs., 19" [483mm] wire leads 115VAC/50Hz, non-reset, 7 figure, 99,999.99 hrs., 19" [483mm] wire leads

Dimensions

1.14 [29.0] 0.98 [24.9]



0.12 [3.0]

Non-Reset

0.19 [4.8]

Reset

Panel cutout: 1.98" x 0.99" [50.3 x 25.1]

Applications

2.13 [54.0]

Medical equipment



Test equipment



Office equipment













Description

A 6 figure general purpose, rugged, electromechanical counter, either panel or base mounted, with manual knob reset, key reset, or non-reset. Frame and housing provides rigid support for accurate alignment and trouble-free use. Distinctive numerals enhance visibility under adverse viewing conditions.

Features Options

- Panel or base mount
- Rigid support for accurate alignment
- Enhanced visibility
- Manual knob, key or non-reset

- - Voltages Lead lengths
 - Terminations
 - Mounting
 - 1071-024S additional key for model 1026

Specifications

Figures: 6 figures, white on black, 0.19" [5mm] high Reset: Knob, lock and key, or non-reset

Speed: 1,000 counts/minute (min. 30ms - on, 30ms - off)

Voltage: 24, 115, 230 VAC or 24 VDC

(+/- 10%, but not to exceed 10 volts)

Power: 7.8 watts (nominal) Mounting: Base or panel

Terminations: (2)#22 AWG 105°C wire leads, 8" [203mm] long

Operating Life: Beyond 50 million counts

Temp. Range: -15°F to +140°F [-26°C to +60°C]

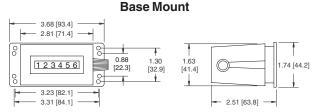
Approvals: UL Recognized, CSA Certified, CE Compliant

Weight: 18 to 22 oz. [510 to 624g]

Models	Description	Models	Description
1-1006	230VAC, base mount, knob reset	P3-1006	24VAC, panel mount, knob reset
2-1006	115VAC, base mount, knob reset	P8-1006	24VDC, panel mount, knob reset
3-1006	24VAC, base mount, knob reset	P2-1016	115VAC, panel mount, non-reset
8-1006	24VDC, base mount, knob reset		
2-1016	115VAC, base mount, non-reset	P31-1026	230VAC, panel mount, lock and key reset
		P32-1026	115VAC, panel mount, lock and key reset
P1-1006	230VAC, panel mount, knob reset	P33-1026	24VAC, panel mount, lock and key reset
P2-1006	115VAC, panel mount, knob reset	P38-1026	24VDC, panel mount, lock and key reset
* 11 '			

Items in bold are normally in factory stock.

Dimensions

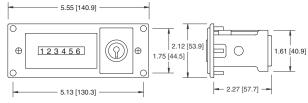


Mounting holes: 0.15" [3.8mm] Dia.

Panel Mount 4.45 [113.0] 1.87 | 47.51 .62 [41.1] \oplus \oplus 2222 123456 .50 [38.1] 4.06 [103.1]

Screws provided: 6-32 x 0.6 [15.2mm] Panel cutout: 3.85" x 1.75" [97.8 x 44.5mm]

Lock and Key Reset



Screws provided: 6-32 x 0.6 [15.2mm] Panel cutout: 4.88" x 1.75" [124.0 x 44.5mm]

Applications

Molding machines

Punch press

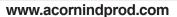


Test labs



Secondary Machines













Description

A 7 figure, rugged, electromechanical counter, either panel or base mounted, with manual knob reset, key reset, or non-reset. Frame and housing provides rigid support for accurate alignment and trouble-free use. Large, easy-to-read numerals assure readability.

Features Options

- 7 figure
- Panel or base mount
- Rigid support for accurate alignment
- Large easy to read numerals

- Voltages
- Lead lengths
- **Terminations**
- Wheel color

Specifications

Figures: 7 figures, white on black, 0.19" [5mm] high

Reset: Knob, lock and key, or non-reset

Speed: 1,000 counts/minute

(min. 30ms - on, 30ms - off) Voltage: 24, 115, 230 VAC or 24 VDC

(+/- 10%, but not to exceed 10 volts)

Power: 7.8 watts (nominal) Mounting: Base, panel, or behind the panel

(2)#22 AWG 105°C wire leads, 8" [203mm] long Terminations:

Operating Life: Beyond 50 million counts

-15°F to +140°F [-26°C to +60°C] Temp. Range:

UL Recognized, CSA Certified, CE Compliant Approvals:

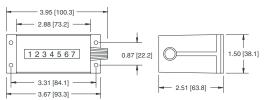
Weight: 14 to 18 oz. [397 to 510g]

Models Description

Models	Description	Models	Description
1-1007	230VAC, base mount, knob reset	P2-1007	115VAC, panel mount, knob reset
2-1007	115VAC, base mount, knob reset	P2-1027	115VAC, panel mount, lock and key reset
3-1007	24VAC, base mount, knob reset	P8-1027	24VDC, panel mount, lock and key reset
8-1007	24VDC, base mount, knob reset		
2-1017	115VAC, base mount, non-reset	R2-1007	115VAC, behind the panel, knob reset
		R2-1017	115VAC, behind the panel, non-reset

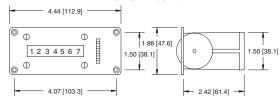
Dimensions

Base Mount



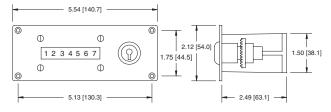
Mounting holes: 0.15" [3.8mm] Dia.

Panel Mount



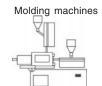
Screws provided: 6-32 x 0.6 [15.2mm] Panel cutout: 3.85" x 1.75" [97.8 x 44.5mm]

Lock and Key Reset



Screws provided: 6-32 x 0.6 [15.2mm] Panel cutout: 4.88" x 1.75" [124.0 x 44.5mm]

Applications



Punch press

Printing presses

www.acornindprod.com

Test labs

Secondary Machines







Description

A general purpose, 4 figure electromechanical reset counter perfect for applications where long life, reliability, and accuracy are mandatory. Several mounting alternatives and large, easy-to-read numbers are combined in a rugged housing.

Features

- Rugged housing
- Long life
- Reliable
- Accurate

Voltages

Options

- Lead lengths
- Terminations

Specifications

Figures: 4 figures, white on black, 0.19" [5mm] high

Reset: Knob

Speed: 1,000 counts/minute

(min. 30ms - on, 30ms - off)

Voltage: 115 VAC

(+/-10%, but not to exceed 10 volts)

Power: 5 watts (nominal)

Mounting: Base, panel, or behind the panel

Terminations: (2)#22 AWG 105°C wire leads, 8" [203mm] long

Operating Life: Beyond 50 million counts

Temp. Range: $-15^{\circ}F$ to $+140^{\circ}F$ [-26°C to $+60^{\circ}C$]

Approvals: UL Recognized, CSA Certified, CE Compliant

Weight: 10 oz. [284g]

Models	Description	Models	Description
2-1284	115VAC, Base mount, knob reset	P2-1284	115VAC, P panel mount, knob reset
D2-1284	115VAC, D panel mount, knob reset	PR2-1284	115VAC, PR panel mount, knob reset

^{*} Items in bold are normally in factory stock.

Dimensions

1.94 [49.2] 1.13 [28.6]

Mounting holes: 0.15" [3.8mm] Dia.

Applications

Production totals



Medical devices



Office machines



Control Panels







An extremely long life, 6 figure, electromechanical counter available in panel mounting versions with manual push-button reset. High count speeds, bold numbers, and contemporary design make this ideal in office, graphic arts, medical and computer applications.

Options Features

- High count speed
 - Bold numbers
 - Contemporary design

- Voltages
 - Lead lengths
 - **Terminations**

Specifications

Figures: 6 figures, white on black, 0.15" [4mm] high

Reset: Push-button

Speed: 1,000 counts/minute AC, (min. 30ms - on, 30ms - off)

1,500 counts/minute DC, (min. 20ms - on, 20ms - off)

Voltages: 115VAC, 24VDC

(+/- 10%, but not to exceed 10 volts)

Power: 2.8 watts (nominal) Mounting: Panel

Terminations: Solder terminals

Operating Life: Beyond 200 million counts -15°F to +140°F [-26°C to +60°C] Temp. Range:

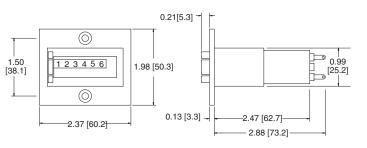
UL Recognized, CSA Certified, CE Compliant Approvals:

Weight: 8 oz. [227g]

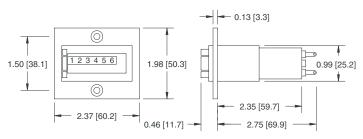
Models	Description	Models	Description	
P2-3106 R2-3106 P8-3206	115VAC, P panel mount, manual reset 115VAC, R panel mount, manual reset 24VDC, P panel mount, manual reset	P9-3206 R8-3206	12VDC, P panel mount, manual reset 24VDC, R panel mount, manual reset	
* Items in bold are normally in factory stock.				

Dimensions

P - Mount



R - Mount



Mounting holes: For #8 flat head screw Panel cutout: 2.02" x 1.05" [51.3 x 26.7mm]



Office equipment



Computer applications




Medical equipment



Control panels







The Model 40 is a low cost, non-reset totalizer, available with 6-7 figures (white on black background). A wide choice of operating voltages and mountings make this product adaptable for most applications. The Model 40 is an ideal solution for applications that require low cost and product reliability.

Features Options

- Low cost
- Small size
- DC and AC

-

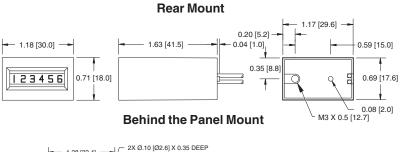
- 6 or 7 figure
- Multiple mounting choices
- Voltages

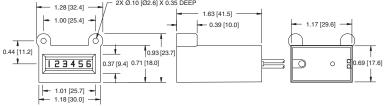
Specifications

Figures: 6 or 7 figures, white on black, 0.12" (3 mm) high Terminations: (2)#22 AWG 221°F [105°C] wire leads,10.5" [266.7mm] long or (2) 0.03" [0.8mm] Dia. pins for PCB Reset: Non-reset Speed: 600 counts/minute (min. 50ms - on, 50ms - off) Voltage: 115 VAC, 5, 12 or 24 VDC (+ 10/-15% tolerance) Operating Life: Beyond 3 million counts +23°F to +104°F [-5°C to +40°C] Power: 1.4 watts AC, 1.0 watts DC (nominal) Temp. Range: Mounting: Rear, behind the panel, snap-in, base or PCB mount Weight: Less than 1 oz. [28g]

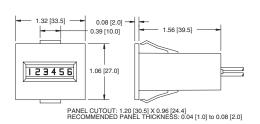
Models	Description	Models	Description
2-4016 R2-4016 R9-4016 SR2-4016 T2-4016 V8-4016	115VAC, 6 figure, rear mount, wire leads 115VAC, 6 figure, behind the panel mount, wire leads 12VDC, 6 figure, behind the panel mount, wire leads 115VAC, 6 figure, snap-in panel mount, wire leads 115VAC, 6 figure, PCB mount, pins 24VDC, 6 figure, V-base mount, wire leads	2-4017 R2-4017 R9-4017 SR2-4017 T2-4017 V8-4017	115VAC, 7 figure, rear mount, wire leads 115VAC, 7 figure, behind the panel mount, wire leads 12VDC, 7 figure, behind the panel mount, wire leads 115VAC, 7 figure, snap-in panel mount, wire leads 115VAC, 7 figure, PCB mount, pins 24VDC, 7 figure, V-base mount, wire leads

Model 40

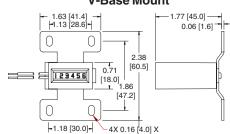




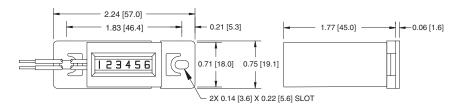
Snap-In Panel Mount



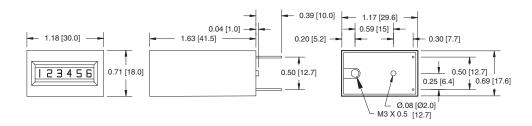
V-Base Mount



D-Base Mount




PCB Mount











Office equipment













Description

A 6 figure, non-reset counter. Metal/plastic frame assembly assures ruggedness while one piece cover discourages tampering. Precision molded internal gearing requires no lubrication for long, accurate count life. Applications include warranty verification, electronic game counting, coin box tallies, or wherever small size, highly visible numerals, and solid construction are critical.

Features Options

- Small size
- · Highly visible numerals
- Solid construction

- p
 - Voltages
 - 7 figure
 - Lead length
 - Special connectors
 - Extended temperature range
 - Count x 2

Specifications

Figures: 6 figures, white on black, 0.18" [4.6mm] high

Reset: None

Speed: 600 counts/minute

(min. 50ms - on, 50ms - off)

Voltages: 115VAC, 24VDC

(+/- 10%, but not to exceed 10 volts)

Power: 1.5 watts (nominal)

Mounting: Rear, behind the panel, base, or combination Terminations: (2) #22 AWG 221°F [105°C] wire leads,

(2) #22 AWG 221°F [105°C] wire leads, 10" [254mm] long

Operating Life: Beyond 3 million counts

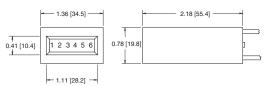
Temp. Range: +23°F to +104°F [-5°C to +40°C]
Approvals: +UL Recognized, CE Compliant

Weight: 2.5 oz. [71g]

Models Description Models Description 2-4416 115VAC, 6 figure, rear mount V2-4416 115VAC, 6 figure, base mount 24VDC, 6 figure, rear mount V8-4416 24VDC, 6 figure, base mount 8-4416 R2-4416 115VAC, 6 figure, behind the panel mount RV2-4416 115VAC, 6 figure, combination mount R8-4416 24VDC, 6 figure, behind the panel mount RV8-4416 24VDC, 6 figure, combination mount

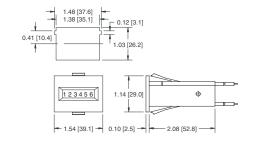
Dimensions

Rear Mount

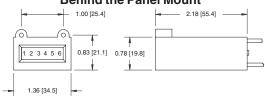


Mounting hole: For M3 screw

Snap-In Panel Mount

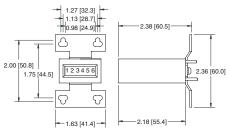


Behind the Panel Mount



Mounting holes: For M3 self tapping screw

Base Mount



Mounting holes: 0.14" [3.6mm] Dia.

Applications

Warranty verification



Coin box tallies



Electronic game counting

